





CLINICAL FEMALE PELVIC TRAINER (CFPT) MK 3

STANDARD

This product is available in light and dark skin tones

60900

60930

FOR MORE SKILLS TRAINING PRODUCTS VISIT

limbsandthings.com

INDEX

| PACKAGE SUPPLIED | 3 |
|--------------------------------|---|
| SAFETY & CLEANING INSTRUCTIONS | 4 |
| SET UP | 5 |
| SETTING UP THE CFPT | 5 |
| CHANGING THE UTERINE MODULE | 6 |
| TRAINING | 7 |
| BI-MANUAL EXAMINATION | 7 |
| CLEANING & STORAGE | 7 |
| CLEANING & STORAGE AFTER USE | 7 |

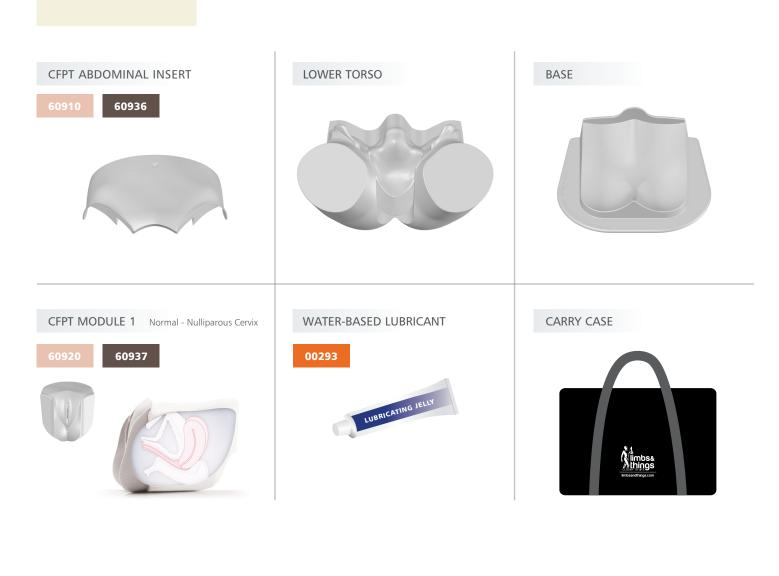
TAKE A LOOK AT OUR **VIDEO**



VISIT THE WEBSITE limbsandthings.com

OR YOUTUBE CHANNEL youtube.com/limbsandthings

PACKAGE SUPPLIED





SAFETY & CLEANING INSTRUCTIONS

READ THE SAFETY INSTRUCTIONS CAREFULLY BEFORE USING YOUR CLINICAL FEMALE PELVIC TRAINER

DO's



Follow all instructions. Keep these instructions. Heed all warnings.

of silicone parts.

Only use water-based lubricant, such as the one supplied with this model.



Wear gloves at all times and remove all jewellery items. Sharp surfaces such as finger nails and rings can lead to damage

Lubricate your examining fingers before insertion.



Clean the product with a damp soft cloth or sponge, using only warm water with mild detergent, after every training session.

DON'Ts



Do not install near any heat sources, do not expose the product to flames or use near naked flame sources. Do not use flammable solvents near or on this product.

Do not use any attachments other than those supplied by the manufacturer.





Do not wear any jewellery items.

Do not use if the skin is torn.



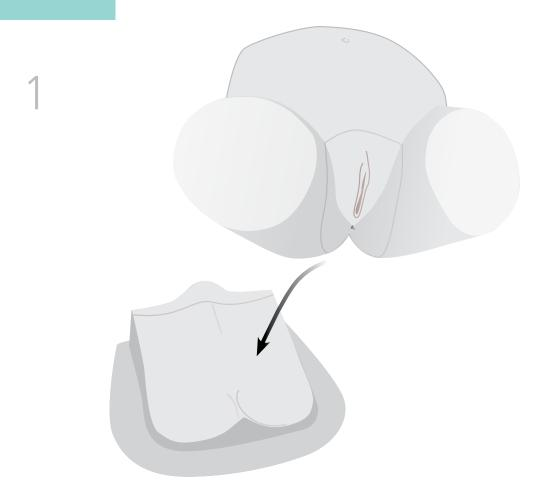


Do not disassemble the product or attempt to repair a faulty unit, please return the product to Limbs & Things for assessment and repair.

STORAGE & TRANSPORTATION



Always ensure that the products are properly packed and secured during transportation and storage in order to prevent personal injury or damage to the product.



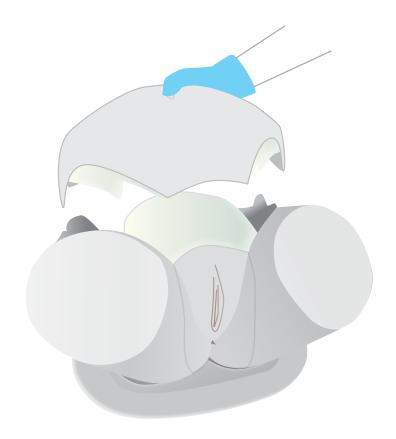


CHANGING THE UTERINE MODULE

1



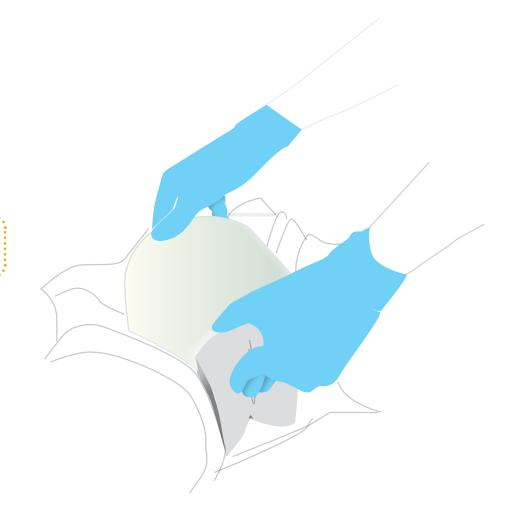
LIFT THE ABDOMINAL INSERT UP FROM THE TOP OF THE TRAINER



2



LIFT THE MODULE OUT USING BOTH HANDS



TRAINING

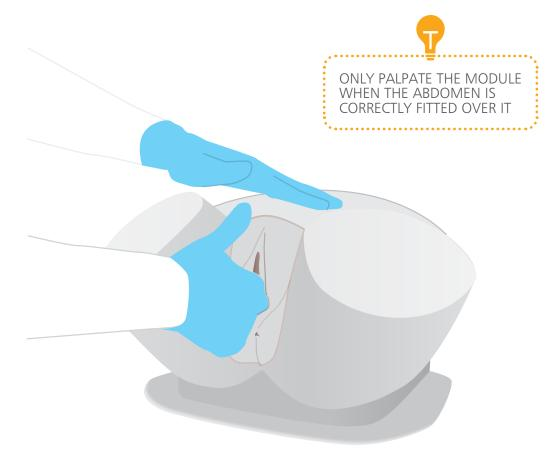
PERFORMING THE BI-MANUAL EXAMINATION

- Wear gloves at all times and remove all jewellery items.
- Lubricate prior to examination.










CLEANING & STORAGE

- Wipe off excess lubricant with a soft cloth
- Clean off any surface dirt with a damp, soft cloth, using only warm water and mild detergent





ADDITIONAL MODULES



▶ Images above are for information purposes & show a simplified representation of anatomy within the CFPT Modules

