





A.R.T. (AUGMENTED REALITY TRAINING) MAT

FOR MORE SKILLS TRAINING PRODUCTS

limbsandthings.com

INDEX

PACKAGE SUPPLIED	3
CAFETY O CLEANING INSTRUCTIONS	1
SAFETY & CLEANING INSTRUCTIONS	4
SET UP	6

TAKE A LOOK AT OUR **VIDEO**



VISIT THE WEBSITE
limbsandthings.com
OR YOUTUBE CHANNEL
youtube.com/limbsandthings

A.R.T. mat



Download app on Google Play and Apple App Store.





You will need (not supplied): Tablet/mobile phone.
Minimum device spec on webpage



READ THE SAFETY INSTRUCTIONS CAREFULLY BEFORE USING YOUR AUGMENTED REALITY TRAINING MAT

DO's



Follow all instructions. Keep these instructions. Heed all warnings

Use mat on flat surface



Only use attachments/accessories specified by Limbs & Things

Refer all servicing to qualified service personnel. Servicing is required when the apparatus has been damaged



DON'Ts



Do not install near any heat sources, do not expose the product to flames or use near naked flame sources. Do not use flammable solvents near or on this product

Do not set up the product near electrical appliances or items damaged by water





Do not cover the graphic of the mat with other items

Do not move the mat with a model on top of it



STORAGE



Store rolled up with print on the outside



Don't fold



Don't place heavy objects on top

CLEANING



Can be cleaned with water, soap and non-alcoholic cleaning agents

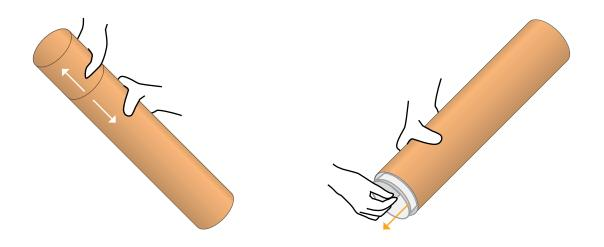


Avoid abrasive and alcoholic cleaning agents

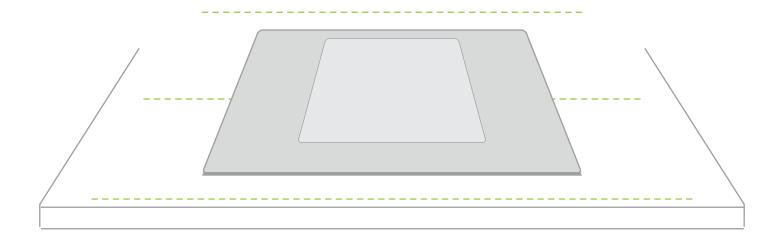


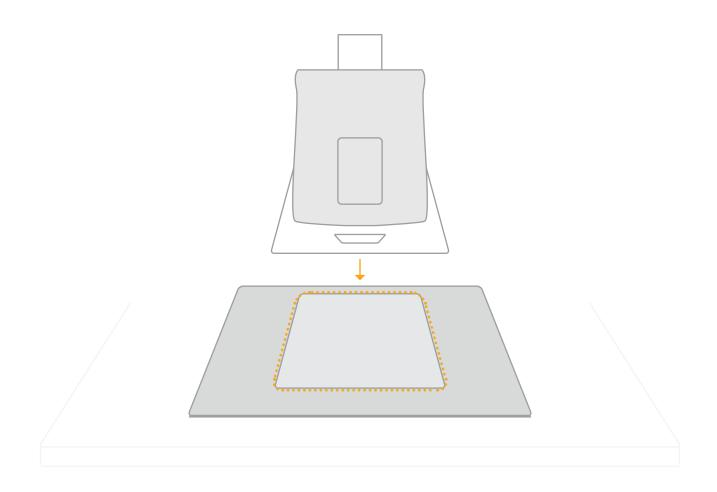
Make sure mat is dry before storing

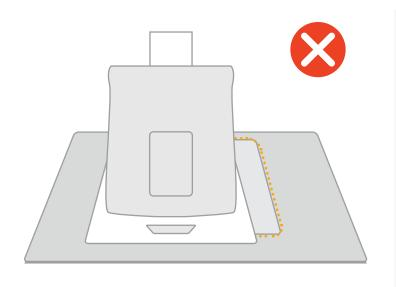
Take the mat out of tube

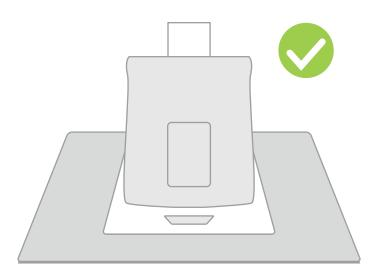


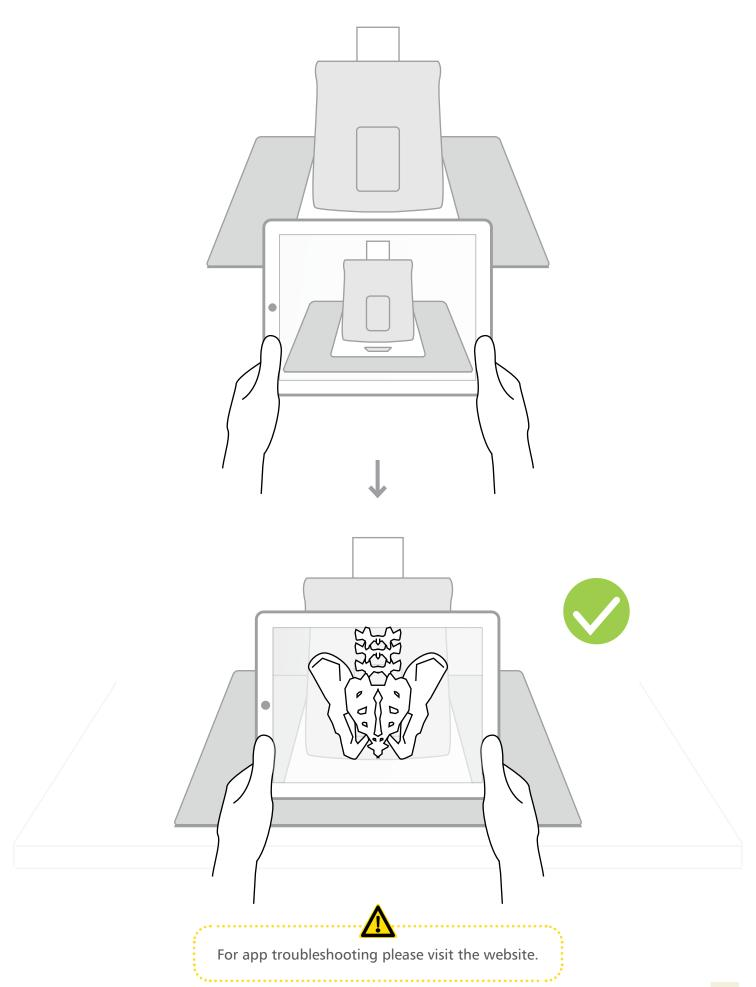
Place the mat on a table



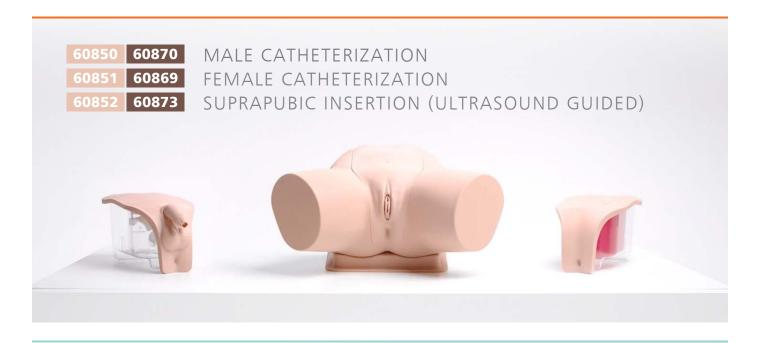












CHEST DRAIN & NEEDLE DECOMPRESSION TRAINER

60230 61230



